

CEYBANK GILT-EDGED FUND (A-SERIES)

Interim Report 30th June 2023

"The SEC in granting approval does not extend to either endorsing or ratifying the accuracy of the specific details set out therein, and that the Management Company and Trustee remains at all times responsible for the specific details set out in the Interim Report."

CEYBANK GILT EDGE FUND (A SERIES) - Interim Report 2023

REPORT OF THE MANAGER

We have great pleasure in presenting the Interim Report and Accounts of the Ceybank Gilt Edge Fund (A series) for the six-month period ended 30th June 2023

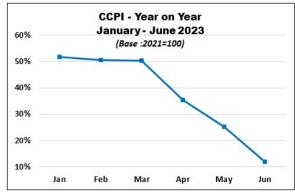
The Net Asset Value per unit of your Fund appreciated by 13.66% (AER 29.47%) during the period, 31st December 2022 to 30th June 2023.

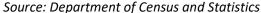
Economy

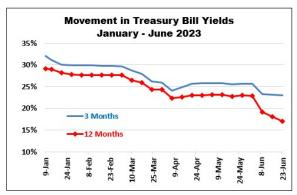
The Sri Lankan Economy witnessed a contraction in GDP by recording 11.5%YoY in first quarter 2023 against -0.5%YoY in 1Q2022 (base year=2015), amidst the heightened uncertainties witnessed across the sectors in the economy.

Year on Year Inflation measured by the CCPI which was at 51.7%YoY in January 2023 showed a decelerated trend by ending 12%YoY in June 2023 (Base: 2021).

Market interest rates declined gradually during the period. The benchmark 12-month Treasury bill rate which was at 29.16% in January closed lower at 16.99% by the end of June. The long-term Treasury bond market continued to be volatile.







Source: Central Bank of Sri Lanka

Overnight call money rates moved within a band of 13% and 16.50% p.a. The exchange rate which was at 363.11 (Rs/US\$) at the beginning of the year witnessed an appreciation of 14.95% during the period under review. The Rupee was quoted at 308.83 (Rs/ US\$) as at 28th June 2023.

During the period under review, the Central Bank key policy rates were changed twice. Effectively the Standing Deposit Facility Rate (SDFR) was reduced by 150bps (to 13%), Standing Lending Facility Rate (SLFR) was decreased by 150bps (to 14%) The Statutory Reserve Ratio (SRR) for Commercial Banks remained at 4% throughout the period.

Fund Performance

The Net Asset Value per unit of your Fund appreciated by 13.66% (AER 29.47%) during the period under review.

The Fund generated a net income of Rs 584.46 million during the period under review. The Fund is invested in a mix of Treasury Bills and Repurchase Agreements with different maturities less than a year.

Future Outlook

In the midst of a rise in systematic risk of downturns in world economies owing to tight financial controls adopted by Central Banks around the world due to inflationary pressures and geopolitical tensions in Eastern Europe, the Sri Lankan economy is expected to record a contraction of 3%-4%YoY in 2023E affected by the instability in macro fundamentals in the domestic economy.

However, the economy in the country is anticipated to witness a recovery and return to normalcy in 2024E with the implementation of structural reforms in the country in 2023 as per the agreement on an Extended Fund Facility (EFF) Arrangement of about USD2.9Bn with IMF.

Currently, the Sri Lankan Government is processing the Domestic Debt Optimization (DDO) programme for domestic creditors and the debt restructuring discussions are being held with foreign creditors as this is a crucial aspect in IMF-EFF Arrangement. This process must be completed by the IMF-EFF's first review due in September 2023 in order to restore the country's economy to a stable level.

At present, in line with the implementation of reforms in IMF Agreement by the authorities, the signs of recovery in macro fundamentals can be witnessed in the economy with inflation moderating, the exchange rate stabilizing, reduction in elevated interest rates, improvement in workers' remittances, rebuilding of reserves by the Central Bank of Sri Lanka, rise in foreign holdings in treasury securities, etc. These vital reforms include surge in taxes to achieve a positive fiscal balance, hike in electricity tariff, restructuring of loss making SOEs, expecting to present an anti-corruption bill to the parliament to reduce corruption vulnerabilities through improving fiscal transparency and public financial management by introducing a strong anti-corruption legal framework and conducting an in-depth governance diagnostic, etc.

We expect the market interest rates to reduce further and declining yields on gilt edged securities to narrow the spread during the latter part of the year with a view to ease the debt restructuring process. Despite the lagged effect, the lending and deposit rates would slowly stabilize at a moderate level in the medium term to retrieve the economic activities in the country.

The Fund being a Gilt-Edge Fund is invested in a mix of Government securities within a one-year maturity period. The Managers will continue to monitor the interest rate environment and make changes to the investment profile, to fulfill the Fund objective of providing liquidity while maximizing returns for the investors.

SGD Kanchana Karannagoda Fund Manager July 2023

CEYBANK GILT-EDGED FUND (A-SERIES)

Statement of comprehensive income

(All amounts in Sri Lanka Rupees)

(All allounts III on Laina Rupees)	Note	Period from 1 January to 30 June 2023	Period from 1 January to 30 June 2022
	Note	30 June 2023	30 June 2022
Income			
Net income on financial Assets	1	584,460,328	31,956,383
Total investment income		584,460,328	31,956,383
Operating Expenses Net realized capital gain on fixed income	2	(16,055,496) 1,623,224	(1,380,136) (777,446)
		(14,432,272)	(2,157,582)
Operating profit before tax		570,028,056	29,798,801
Income tax expense		-	-
Increase in net assets attributable to unitholders		570,028,056	29,798,801

Statement of financial position

(All amounts in Sri Lanka Rupees)

		30 June	
·		2023	2022
<u>Assets</u>			
Cash and cash equivalents		281,076,905	194,884
Financial assets at amortized cost	3	4,907,744,313	1,617,265,748
Total Assets		5,188,821,218	1,617,460,632
UNITHOLDERS' FUNDS AND LIABILITIES			
<u>Liabilities</u>			
Other payables	4	73,919,970	202,027,451
Total Liabilities (excluding net assets attributable to unitholders)	,	73,919,970	202,027,451
Net assets attributable to unitholders's funds		5,114,901,248	1,415,433,181
Total Unitholders' funds and Liabilities		5,188,821,218	1,617,460,632

Ceybank Asset Management LTD Fund Management Company

Director

Ceybank Asset Management LTD Fund Management Company

Trustee

National Savings Bank

Statement of changes in Unitholders' funds

(All amounts in Sri Lanka Rupees)

	30 June	
	2023	2022
Unitholders' funds at beginning of the year	3,445,370,059	309,330,001
Increase in net assets attributable to unitholders	570,028,056	29,798,801
Received on unit creations	3,536,723,806	1,452,206,492
Paid on unit redemptions	(2,437,220,673)	(375,902,113)
Unitholders' funds as at 30 th June	5,114,901,248	1,415,433,181

Statement of cash flows For the 06 months period ended 30 June 2023 (All amounts in Sri Lanka Rupees)

	Period from 1 January to 30 June 2023 Rs.
Net Profit Before Taxation	570,028,056
Cash flows from operating activities	
Net investments in repurchase agreements	(467,124,061)
Net investment in treasury bills - Primary	(999,495,617)
Other Payable	71,375,766
Net cash inflows / (outflows) from operating activities	(825,215,854)
Cash flows from financing activities Proceeds from issue of units Payments on redemption of units	3,536,723,806 (2,437,220,673)
Net cash (outflows) / inflows from financing activities	1,099,503,132
Net decrease in cash and cash equivalents	274,287,278
Cash and cash equivalents at the beginning of the year	6,789,627
Net decrease in cash and cash equivalents	274,287,278
Cash and cash equivalents at the end of the 06 month Period	281,076,905

		30 June	
Note	<u>s</u>	2023	2022
1	Net income on financial Assets		
_		Rs.	Rs.
	Interest on Reverse Repo Agreement	22,988,746	4,334,193
	Interest on T.Bills - Primary	539,996,844	26,605,208
	Interest on T.Bills - Secondary	21,472,738	1,016,982
	Miscelaneous	2,000	-
		584,460,328	31,956,383
	Operating Expenses		
<u>2</u>			
_	Management Fee	13,356,368	1,151,171
	VAT Expenses	502,186	6,000
	Miscellaneous Expenses	115,253	83,592
	Custodian Fees	1,110,876	122,873
	Bank Charges	574,160	16,500
	Interest Expenses	42,349	-
	Social Security Levy Fee	354,304	-
		16,055,496	1,380,136
			
<u>3</u>	Financial assets at Amortized Cost		
_			
	Reverse Repurchase Agreements	680,599,620	346,442,613
	T.Bills - Primary	4,227,144,693	1,146,247,703
	T.Bills - Secondary	, , , , , , , , , , , , , , , , , , ,	124,575,432
	,	4,907,744,313	1,617,265,748
			, , ,
<u>4</u>	Other payables		
_			
	Payable To Management Company	247,974	156,773
	Management & Trustee Fee	2,395,164	622,342
	Custodian Fee	199,615	96,473
	Unit Redemption	71,077,217	1,151,863
	Money Receivable - Unit Sales	· · ·	200,000,000
	•	73,919,970	202,027,451