CEYBANK UNIT TRUST FUND (INCOME & GROWTH)

ANNUAL REPORT

31 MARCH 2023

Managed By



Investment Objective

- To achieve a superior rate of return in the medium to long term, which includes reasonable capital appreciation and high income to commensurate with the level of risk.
- To compensate in the long term, for the increase in the general price levels.
- To achieve a consistent growth in the up market with reasonable downward protection in a down market.

CONTENTS

Performance I	Highl	lights
---------------	-------	--------

Corporate Information

Report of the Manager

Independent Auditor's Report

Statement of Comprehensive Income

Statement of Financial Position

Statement of Changes in Unit Holders Funds

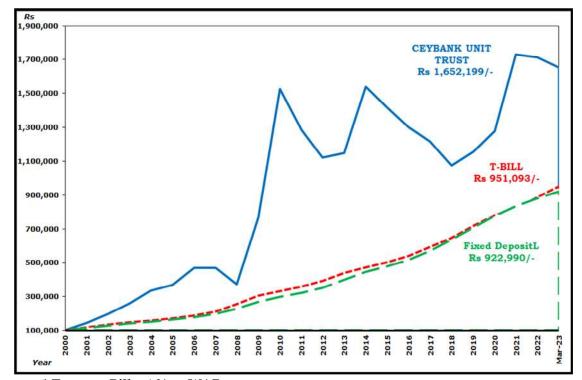
Statement of Cash Flow

Notes to the Financial Statements

Management Team

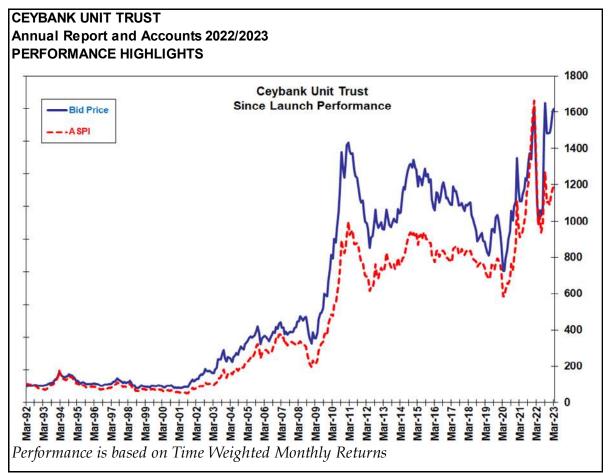
Declaration by Trustee and Managing Company

The Growth in Value of Rs. 100,000/- invested in the Ceybank Unit Trust Fund (adjusted for dividends) Vs Treasury Bills & Fixed Deposits (For the period 29-12-2000 to 31-03-2023)



* Treasury Bill - 1 Year WAR Fixed Deposit - AWFDR

Y/E Dec	2000	2001	2002	2003	2004	2005	2006	2007	2008	2009	2010	2011	2012	2013	2014	2015	2016	2017	2018	2019	2020	2021	2022	Mar-23
CUT Value (Rs'000)	100	146	198	258	335	369	468	469	372	892	1,524	1,284	1,123	1,149	1,538	1,415	1,302	1,215	1,077	1,158	1,276	1,728	1,712	1,652



CEYBANK UNIT TRUST FUND

Annual Report & Accounts 2022/23 CORPORATE INFORMATION

(As at 31st March 2023)

TRUSTEE

National Savings Bank Savings House, 255, Galle Road Colombo 03

FUND MANAGERS & REGISTRAR

Ceybank Asset Management Ltd Reg. No PV 3326 No 85, York Street, Colombo -1 Tel: 011- 760 2000-2, Fax: 011- 2327203 E.mail: info@ceybank.com

DIRECTORS OF THE MANAGEMENT COMPANY

Web: www.ceybank.com

Mr. G. Wickramage Chairman

Mr. I. Ferdinands CEO/Executive Director

Mr. G.A. Jayashantha (Nominee - Bank of Ceylon)

Mr. R. M. N. Jeewantha (Nominee - Bank of Ceylon)

Ms.V. Govindan (Nominee - Unit Trust of India)

Mr. A.D. Perera (Nominee - Sri Lanka Insurance)

Ms. W. Sriyani Kulasighe (Nominee - Sri Lanka Insurance)

MEMBER OF THE INVESTMENT ADVISORY PANEL

Mr. S. N. P. Palihena Former General Manager Bank of Ceylon

AUDITORS

SJMS Associates Chartered Accountants

TAX CONSULTANTS

Ernst & Young Chartered Accountants

BANKERS & CUSTODIAN

Bank of Ceylon

LAWYERS

F. J. & G. De Saram Attorneys –at-Law

Nithya Partners Attorneys –at-Law

CEYBANK UNIT TRUST FUND

Annual Report & Accounts 2022/2023

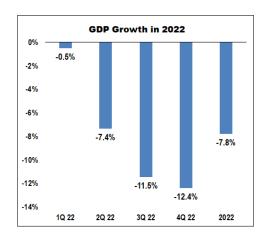
REPORT OF THE MANAGER

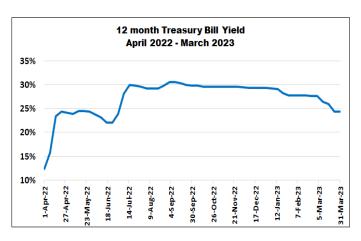
We have great pleasure in presenting the Annual Report and Audited Accounts of Ceybank Unit Trust Fund for the year ended 31st March 2023.

The year 2022 was a challenging year in the equity market owing to adverse economic conditions and the instability in macro fundamentals in the economy. The market indexes witnessed mixed results during the period. The ASPI grew by 4.46% and S&P SL20 slumped by 11.49%. The ASPI closing at 9,301.09 and S&P SL20 at 2,682.83 as at 31st March 2023. During the period, the Net Asset Value per unit of your Fund appreciated by 46.49%. The net asset value per unit amounted to Rs 33.81 as at 31st March 2023.

Economy

The Sri Lankan Economy recorded a contraction of 7.8%YoY 2022 as opposed to an expansion of 3.3%YoY in 2021 (base year=2015), amidst the heightened uncertainties witnessed across the sectors in the economy. Sector wise, Industry slumped by 16%, Agriculture by 4.6% and Services by 2% in 2022. Year on Year Inflation measured by the CCPI (Base: 2013) which was at 29.8%YoY in April 2022 showed an accelerated trend, recording the highest at 69.8%YoY in September 2022. During October 2022-March 2023, the trend decelerated. The index reported 50.3%YoY in March 2023 (Base: 2021).





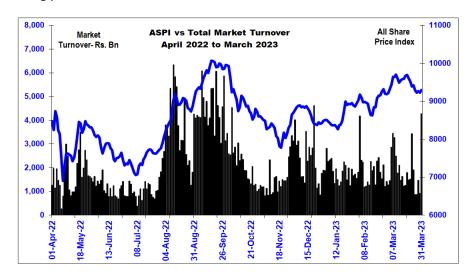
Interest rates surged up during April-September 2022 and witnessed a declining trend in the latter part of the period. The benchmark 12month Treasury bill rate which was at 12.28% p.a. in Apr-22 increased by 1,798 basis points to reach at 30.26% p.a. in Sep-22 and then recorded a drop of 595 basis points to 24.31% p.a. by the end of Mar-23. Yields on long term Treasury bonds also followed in tandem.

Overnight call money rates traded between 7.45% and 16.50% p.a. The exchange rate which was at 299.00 (Rs/US\$) beginning Apr-22, depreciated by 9.46% against USD during the year and recorded at 327.28 (Rs/USD) as at 31st March 2023.

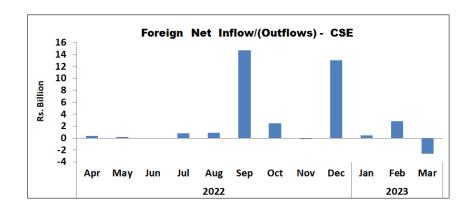
Central Bank key policy rates were increased three times during the year in Apr-22, Jul-22 and Mar-23. Effectively the Standing Deposit Facility Rate (SDFR) was increased by 900bps (to 15.50%), Standing Lending Facility Rate (SLFR) was raised by 900bps (to 16.50%) while the Statutory Reserve Requirement (SRR) for Commercial Banks remained at 4% during the period.

Capital Market Performance

During the financial year 2022/23, the equity trading in Colombo bourse witnessed a mixed momentum, showing a roller coaster ride in the midst of heightened political crisis, social unrest, deepening macro woes, continuous power disruption, shortage in fuel and essential commodities, forex crisis which led to default in foreign debt repayment. This was further amplified by deteriorating currency and foreign reserves, elevated market interest rates with subdued economic activities, global recession fears, rising energy prices with output cuts by OPEC and tightening monetary policy across the globe. The sentiment among equity investors continued to be subdued owing to uncertainty in the economy, low disposable income, and delay in both local election and finalizing the discussions on debt restructuring process in order to obtain the IMF EFF.



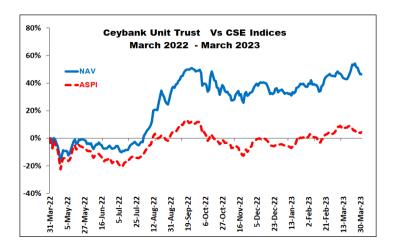
During the period, the foreign investors emerged as net buyers in the Colombo Stock Exchange by recording a net foreign inflow of Rs 33 billion due to attractive valuations in equities despite the macro-economic uncertainty prevailed in the country coupled with the local and global challenges. The average daily turnover during the period was Rs 2,131.56 million.



Fund Performance

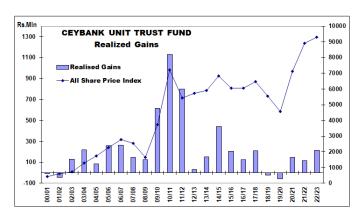
During the period, the Net Asset Value per unit of your Fund appreciated by 46.49%, against ASPI gain of 4.46% and S&P SL20 slump of 11.49%. The total net assets stood at Rs. 5,374million as at 31st March 2023.

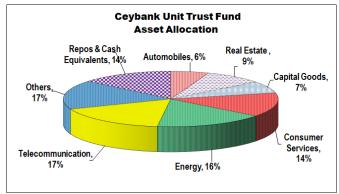
Interest income of the Fund increased from Rs 29.26 million to Rs 115.93 million growing by 296% during the period. Dividend income improved by 16% to Rs 127.54 million from Rs 110.38 million in the previous year.



By taking the opportunities in the volatile market, the Fund realized capital gains of Rs 222.77 million during the financial year from the sale of equity. The operating expenses increased from Rs 98.67 million to Rs 101.77 million during the period.

The Net Asset Value of the portfolio expanded to Rs 5,374 million as at 31st March 2023 from Rs 3,899 million in March 2022.





Your Fund investments are diversified widely across fundamentally strong stocks, with a medium to long term outlook, in Telecommunication, Energy, Consumer services, Real Estate, Capital Goods and Automobiles & Components, etc. as depicted in the chart.

Future Outlook

In the midst of a rise in systematic risk of downturns in world economies owing to tight financial controls adopted by Central Banks around the world due to inflationary pressures and geopolitical tensions in Eastern Europe, the Sri Lankan economy is expected to record a contraction of 3%-4%YoY in 2023E affected by the instability in macro fundamentals in the domestic economy.

As per the World Bank's latest Global Economic Prospects report, the global growth is projected to decelerate from 3.1% in 2022 to 2.1% in 2023 owing to intensifying the risk of financial stress in emerging markets and developing economies amid elevated global interest rates.

However, the economy in the country is anticipated to witness a recovery and return to normalcy in 2024E with the implementation of structural reforms in the country in 2023 as per the agreement on an Extended Fund Facility (EFF) Arrangement of about USD2.9Bn with IMF.

Currently, the debt restructuring discussions which is a crucial aspect in IMF-EFF Arrangement are held with both foreign and domestic creditors and the process must be completed by the IMF-EFF's first review due in September 2023 in order to restore the country's economy to a stable level.

At present, in line with the implementation of reforms in IMF Agreement by the authorities, the signs of recovery in macro fundamentals can be witnessed in the economy with inflation moderating, the exchange rate stabilizing, reduction in elevated interest rates, improvement in workers' remittances, rebuilding of reserves by the Central Bank of Sri Lanka, rise in foreign holdings in equity market and treasury securities, etc. These vital reforms include surge in taxes to achieve a positive fiscal balance, hike in electricity tariff, restructuring of loss making SOEs, expecting to present an anti-corruption bill to the parliament to reduce corruption vulnerabilities through improving fiscal transparency and public financial management by introducing a strong anti-corruption legal framework and conducting an in-depth governance diagnostic, etc.

We expect the market interest rates to reduce further and declining yields on gilt edged securities to narrow the spread during the latter part of the year with a view to ease the debt restructuring process. Despite the lagged effect, the lending and deposit rates would slowly stabilize at a moderate level in the medium term to retrieve the economic activities in the country. This would gradually encourage the positive sentiment on equity trading in CSE with more foreign inflows to the market on the back of attractive multiples of some trading counters in the midst of shifting some fixed income investments to equity securities.

The Managers will continue to monitor the changing environment to address any change required in the asset allocation in order to meet the Fund objective. We expect selected sectors and companies in the equity market to recover gradually in line with the regaining fundamentals in the economy from the effects of the disastrous situation that prevailed in the country. We will continue to search for value in specific sectors and counters and make changes to the Fund portfolio based on the volatile market environment.

Management

We would like to thank our valued unit holders for the confidence placed in us. We are confident of providing a consistent return to the unit holders who remain in the Fund in the medium to long term. We also place on record our appreciation for the support and co-operation received from the Securities and Exchange Commission of Sri Lanka, Colombo Stock Exchange, the Trustee National Savings Bank and Custodian Bank of Ceylon.

Our sincere appreciation is also due to the stakeholders, the Chairman and Board of Directors for their guidance. Our achievements would not have been possible without the skills and commitment of the Management Team. We thank them for their contribution and dedication throughout the year and look forward to their support in the future.

SGD Kanchana Karannagoda **Fund Manager** June 2023

CEYBANK UNIT TRUST FUND

FINANCIAL STATEMENTS TOGETHER WITH AUDITOR'S REPORT

FOR THE YEAR ENDED 31 MARCH 2023

Deloitte.

SJMS Associates Chartered Accountants No. 11, Castle Lane Colombo 04 Sri Lanka

Tel: +94 11 2580409, 5444400 Fax: +94 11 2582452 www.deloitte.com

INDEPENDENT AUDITOR'S REPORT TO THE UNITHOLDERS OF CEYBANK UNIT TRUST FUND

REPORT ON THE AUDIT OF THE FINANCIAL STATEMENTS

Opinion

We have audited the financial statements of Ceybank Unit Trust Fund ("the Fund") which comprise the statement of financial position as at 31 March 2023, and the statement of comprehensive income, statement of changes in unitholders' funds and, statement of cash flows for the year then ended, and notes to the financial statements, including a summary of significant accounting policies.

In our opinion, the accompanying financial statements give a true and fair view of the financial position of the Fund as at 31 March 2023, and of its financial performance and its cash flows for the year then ended in accordance with Sri Lanka Accounting Standards.

Basis for Opinion

We conducted our audit in accordance with Sri Lanka Auditing Standards (SLAuSs). Our responsibilities under those standards are further described in the *Auditor's Responsibilities for the Audit of the Financial Statements* section of our report. We are independent of the Fund in accordance with the ethical requirements of the Code of Ethics issued by CA Sri Lanka (Code of Ethics), that are relevant to our audit of the financial statements, and we have fulfilled our other ethical responsibilities in accordance with the Code of Ethics. We believe that the audit evidence we have obtained is sufficient and appropriate to provide a basis for our opinion.

Other Information

Managers and Trustee are responsible for the other information. The other information comprises the information included in the manager's annual report, but does not include the financial statements and our auditor's report thereon.

Our opinion on the financial statements does not cover the other information and we do not express any form of assurance conclusion thereon.

In connection with our audit of the financial statements, our responsibility is to read the other information and, in doing so, consider whether the other information is materially inconsistent with the financial statements or our knowledge obtained in the audit or otherwise appears to be materially misstated. If, based on the work we have performed, we conclude that there is a material misstatement of this other information, we are required to report that fact. We have nothing to report in this regard.

Responsibilities of Management and Those Charged with Governance for the Financial Statements

Managers and Trustee are responsible for the preparation of financial statements that give a true and fair view in accordance with Sri Lanka Accounting Standards, and for such internal control as managers and trustee determine is necessary to enable the preparation of financial statements that are free from material misstatement, whether due to fraud or error.

In preparing the financial statements, managers and trustee are responsible for assessing the Fund's ability to continue as a going concern, disclosing, as applicable, matters related to going concern and using the going concern basis of accounting unless managers and trustee either intends to liquidate the Fund or to cease operations, or has no realistic alternative but to do so.

Those charged with governance are responsible for overseeing the Fund's financial reporting process.

Deloitte.

Auditor's Responsibilities for the Audit of the Financial Statements

Our objectives are to obtain reasonable assurance about whether the financial statements as a whole are free from material misstatement, whether due to fraud or error, and to issue an auditor's report that includes our opinion. Reasonable assurance is a high level of assurance, but is not a guarantee that an audit conducted in accordance with SLAuSs will always detect a material misstatement when it exists. Misstatements can arise from fraud or error and are considered material if, individually or in the aggregate, they could reasonably be expected to influence the economic decisions of users taken on the basis of these financial statements.

As part of an audit in accordance with SLAuSs, we exercise professional judgment and maintain professional skepticism throughout the audit. We also:

- Identify and assess the risks of material misstatement of the financial statements, whether due to fraud or error, design and perform audit procedures responsive to those risks, and obtain audit evidence that is sufficient and appropriate to provide a basis for our opinion. The risk of not detecting a material misstatement resulting from fraud is higher than for one resulting from error, as fraud may involve collusion, forgery, intentional omissions, misrepresentations, or the override of internal control.
- Obtain an understanding of internal control relevant to the audit in order to design audit procedures that are appropriate
 in the circumstances, but not for the purpose of expressing an opinion on the effectiveness of the Fund's internal control.
- Evaluate the appropriateness of accounting policies used and the reasonableness of accounting estimates and related disclosures made by management and trustee.
- Conclude on the appropriateness of management's and trustee's use of the going concern basis of accounting and, based on the audit evidence obtained, whether a material uncertainty exists related to events or conditions that may cast significant doubt on the Fund's ability to continue as a going concern. If we conclude that a material uncertainty exists, we are required to draw attention in our auditor's report to the related disclosures in the financial statements or, if such disclosures are inadequate, to modify our opinion. Our conclusions are based on the audit evidence obtained up to the date of our auditor's report. However, future events or conditions may cause the Fund to cease to continue as a going concern.
- Evaluate the overall presentation, structure and content of the financial statements, including the disclosures, and
 whether the financial statements represent the underlying transactions and events in a manner that achieves fair
 presentation.

We communicate with those charged with governance regarding, among other matters, the planned scope and timing of the audit and significant audit findings, including any significant deficiencies in internal control that we identify during our audit.

Report on Other Legal and Regulatory Requirements

The financial statements are prepared and presented in accordance with and comply with the requirements of the Collective Investment Scheme code (CIS code) of The Securities and Exchange Commission of Sri Lanka.

SJMS ASSOCIATES
Chartered Accountants
Colombo
6 July 2023



Statement of comprehensive income For the year ended 31 March 2023 (all amounts in Sri Lanka Rupees thousands)

	Note	2022/2023	2021/2022
Investment income		107.510	110 205
Dividend income		127,540	110,385
Interest income	4	115,932	29,263
Net realized gain on financial assets held at fair value through profit or loss	5	222,777	114,636
Net change in unrealized gain/ (loss) on financial assets held at fair value through profit or loss	8	1,446,144	(158,114)
Other income		110	333
Total investment income		1,912,503	96,503
Expenses			
Management fee		(76,192)	(76,147)
Trustee and custodian fee		(15,469)	(15,460)
Audit fee		(330)	(280)
Transaction cost		(6,942)	(6,333)
Other expenses		(2,837)	(455)
Total expenses		(101,770)	(98,675)
Net operating profit /(loss) before taxation		1,810,733	(2,172)
Income tax expense			<u>-</u>
Net operating profit/(loss) after taxation		1,810,733	(2,172)
Other comprehensive income		_	_
Total comprehensive income/(expenses)		1,810,733	(2,172)
Increase/ (decrease) in net assets attributable to unitholders	-	1,810,733	(2,172)

The accounting policies and notes from 1 to 15 form an integral part of these financial statements.



Statement of financial position

As at 31 March 2023

(all amounts in Sri Lanka Rupees thousands)

	Note	31.03.2023	31.03.2022
Assets			
Cash and cash equivalents	6	2,450	5,158
Other receivables	7	13,687	6,457
Financial assets-fair value through profit or loss	8	5,353,498	3,763,918
Financial assets measured at amortised cost	9	47,026	160,647
Tax receivable	10		
Total assets		5,416,661	3,936,180
Unitholders' funds and liabilities Liabilities			
Payables	11	41,715	36,704
Amount payable on unit redemption		57	453
Total liabilities (excluding net assets attributable to unitholders	s)	41,772	37,157
Unitholders' funds			
Net assets attributable to unitholders Total unitholders' funds and liabilities	12	5,374,889	3,899,023
		5,416,661	3,936,180

The fund management company and trustee are responsible for the preparation and presentation of these financial statements in accordance with the Sri Lanka Accounting Standards.

The financial statements comply with the requirements of the trust deed and were approved by the fund management company on 27 June 2023 and the trustee on 5 July 2023.

Director

Ceybank Asset Management Ltd.

Director

Ceybank Asset Management Ltd.

nevita Letoa

Trustee

National Savings Bank

Fund Management Company

Fund Management Company

11, Castle Lane, Colombo - 04. Tel: 0115 444 400

M S ASSOCIA

The accounting policies and notes from 1 to 15 form an integral part of these financial statements

Statement of changes in unitholders' funds For the year ended 31 March 2023 (all amounts in Sri Lanka Rupees thousands)

	Note	2022/2023	2021/2022
Unitholders' funds at the beginning of year		3,899,023	3,935,096
Increase in net assets attributable to unitholders		1,810,733	(2,172)
Received on unit creations	12	746	11,326
Payments on unit redemptions	12	(335,613)	(45,227)
Distributions to unitholders		-	-
Unitholders' funds at the end of the year		5,374,889	3,899,023

The accounting policies and notes from 1 to 15 form an integral part of these financial statements.



Statement of cash flows For the year ended 31 March 2023 (all amounts in Sri Lanka Rupees thousands)

	Note	2022/2023	2021/2022
Cash flows from operating activities			
Dividends received		125,607	110,289
Net interest received	4	101,211	25,181
Management fees and trustee fees paid		(93,680)	(87,030)
Operating expenses paid		(4,385)	(6,888)
VAT paid		(2,837)	(455)
Investment in equity shares		(86,037)	(427,075)
Proceeds from sale of equity shares		525,888	365,207
Net investments in repurchase agreements		113,621	55,904
Net investments in commercial paper		85,346	94,352
Net investments in fixed deposits		-	125,320
Net investments in treasury bills		(433,083)	(221,366)
Miscellaneous receipts		110	333
Cash received on share application paid on previous year		-	1,600
Net cash inflows from operating activities		331,763	35,371
Cash flows from financing activities			
Proceeds from issue of units	12	746	11,326
Payments on redemptions of units		(335,217)	(44,803)
Net cash outflows from financing activities		(334,472)	(33,477)
Net increase in cash and cash equivalents		(2,708)	1,894
Cash and cash equivalents at the beginning of the year	7	5,158	3,264
Net increase in cash and cash equivalents		(2,708)	1,894
Cash and cash equivalents at the end of the year	7	2,450	5,158

The accounting policies and notes from 1 to 15 form an integral part of these financial statements.



For the year ended 31 March 2023

(In the notes all amounts are shown in Sri Lanka Rupees thousands unless otherwise stated)

1. General information

Ceybank Unit Trust Fund is an income and growth fund, which was launched in March 1992 by Ceybank Asset Management Ltd. with the objective of providing capital growth in terms of appreciation of the unit price whilst striving to provide a regular stream of dividends to the investors possibly on an annual basis. The fund would be invested in a mix of equity and fixed income securities with a view to balancing the risk assumed by the unitholders by investing primarily in listed equity. The registered office of the Management company is located at 85, York Street, Colombo 1. The Trustee of the fund is National Savings Bank, No.255, Galle Road, Colombo 03.

1.1 Date of authorization for issue

The financial statements of the fund for the year ended 31 March 2023 were authorized for issue by the fund management company on 27 June 2023 and the trustee on 05 July 2023.

2. Preparation of financial statements

2.1 Statement of compliance

The financial statements of the fund, as at 31 March 2023 and for the year then ended, have been prepared and presented in accordance with the Sri Lanka Accounting Standards (SLFRS and LKAS), laid down by the Institute of Chartered Accountants of Sri Lanka and in compliance with the requirements of the Collective Investment Scheme code (CIS code) of the securities and exchange commission of Sri Lanka.

These financial statements include the following components:

- Statement Comprehensive Income
- Statement of Financial Position
- Statement of Changes in Unitholders' Fund
- Statement of Cash Flows
- Notes to the financial statements comprising accounting policies and other explanatory information

2.2 Basis of preparation

The financial statements have been prepared on the historical cost basis except for the financial assets at fair value through profit or loss. Historical cost is generally the fair value of the consideration given in exchange of assets. The financial statements are presented in Sri Lankan rupees (LKR).

The statement of financial position is presented on a liquidity basis and assets and liabilities are presented in decreasing order of liquidity and are not distinguished between current and non-current.

2.3 Significant accounting judgments, estimates and assumptions

The preparation of financial statements in conformity with SLFRSs requires management to make judgments, estimates and assumptions that influence the application of accounting policies and the reported amounts of assets, liabilities, income and expenses. In the selection and application of the company's accounting policies, which are described below, the directors are required to make judgments and assumptions and use assumptions in measuring items reported in the financial statements. These estimates are based on management's knowledge of current facts and circumstances, and assumptions based on such knowledge and expectations of future events. Actual results may differ from such estimates.



For the year ended 31 March 2023

(In the notes all amounts are shown in Sri Lanka Rupees thousands unless otherwise stated)

2.3 Significant accounting judgments, estimates and assumptions - (Contd..)

The estimates and underlying assumptions are reviewed on an ongoing basis. Revisions to accounting estimates are recognized during the period in which the estimates are revised if the revision affects only that period or in the period of the revision and future periods as well, if the revision affects both current and future periods.

Management considers credit, liquidity and market risk and assesses the impact on valuation of investments when determining the fair value.

Management uses its judgment in determining the appropriate valuation technique for financial instruments that are not quoted in an active market. Valuation techniques commonly used by market practitioners are applied. Other financial instruments are valued using a discounted cash flow analysis based on the assumptions supported, where possible, by observable market prices or rates.

Determination of fair value and fair value hierarchy

The fund uses the following hierarchy for determining and disclosing the fair value of financial instruments by valuation technique.

Level 1 : Quoted prices (unadjusted) in active markets for identical assets or liabilities

Level 2: Techniques which use inputs other than quoted prices included within level 1, that are observable, either directly (i.e. as prices) or indirectly (i.e. derived from prices), and

Level 3: Techniques which use inputs that are not based on observable market data.

2.4 Summary of significant accounting policies

Accounting policies set below have been applied consistently to all periods present in these statements.

2.4.1 Financial instruments

(i) Recognition and initial measurement

All financial assets are initially recognized on the date the fund becomes a party to the contractual provisions of the instrument. This includes purchases of financial assets that require delivery of assets within the time frame generally established by regulation or convention in the market place.

(ii) Classification

On initial recognition, a financial asset is classified as measured at: amortised cost, FVTOCI or FVTPL. Financial assets are not reclassified subsequent to their initial recognition unless the fund changes its business model for managing financial assets in which case all affected financial assets are reclassified on the first day of the first reporting period following the change in the business model.

A financial asset is measured at amortised cost if it meets both of the following conditions:

- it is held within a business model whose objective is to hold assets to collect contractual cash flows; and
- its contractual terms give rise on specified dates to cash flows that are solely payments of principal and interest on the principal amount outstanding.

The fund's financial assets classified under amortised cost include repurchase agreement and fixed deposits.



For the year ended 31 March 2023

(In the notes all amounts are shown in Sri Lanka Rupees thousands unless otherwise stated)

2.4.1 Financial instruments

(ii) Classification (Contd.)

A debt investment is measured at FVTOCI if it meets both of the following conditions:

- it is held within a business model whose objective is achieved by both collecting contractual cash flows and selling financial assets; and
- its contractual terms give rise on specified dates to cash flows that are solely payments of principal and interest on the principal amount outstanding.

A financial asset shall be measured at fair value through profit or loss unless it is measured at amortised cost in or at fair value through other comprehensive income. However, the Fund has made an irrevocable election at initial recognition for particular investments in equity instruments that would otherwise be measured at fair value through profit or loss to present subsequent changes in fair value in other comprehensive income.

(iii) Subsequent measurement and gains and losses

Financial assets at amortised cost	These assets are subsequently measured at amortised cost using the effective interest method. The amortised cost is reduced by impairment losses, if any. Interest income, losses and impairment are recognised in profit or loss. Any gain or loss on derecognition is recognised in profit or loss.
Debt investments at FVTOCI	These assets are subsequently measured at fair value. Interest income calculated using the effective interest method, and impairment are recognised in profit or loss. The changes in fair value of FVOCI debt instruments are recognised in OCI. On derecognition, gains and losses accumulated in OCI are reclassified to profit or loss.
Debt investments at FVTPL	These assets are subsequently measured at fair value. Net gains and losses, including any interest or dividend income, are recognised in profit or loss.

(iv) Impairment

The fund recognises loss allowances for expected credit losses (ECLs) on financial assets measured at amortised cost. The fund measures loss allowances at an amount equal to lifetime ECL, except for bank balances for which credit risk (i.e. the risk of default occurring over the expected life of the financial instrument) has not increased significantly since initial recognition which are measured as 12-month ECL.

Lifetime ECLs are the ECLs that result from all possible default events over the expected life of a financial instrument. 12-month ECLs are the portion of ECLs that result from default events that are possible within the 12 months period after the reporting date (or a shorter period if the expected life of the instrument is less than 12 months). The maximum period considered when estimating ECLs is the maximum contractual period over which the fund is exposed to credit risk.



For the year ended 31 March 2023

(In the notes all amounts are shown in Sri Lanka Rupees thousands unless otherwise stated)

2.4.1 Financial instruments

(iv) Impairment (Contd.)

Credit-impaired financial assets

Credit - impaired financial assets at each reporting date, the fund assesses whether financial assets carried at amortised cost are credit-impaired. A financial asset is 'credit-impaired' when one or more events that have a detrimental impact on the estimated future cash flows of the financial asset have occurred.

Evidence that a financial asset is credit-impaired includes the following observable data: -

- Significant financial difficulty of the borrower or issuer;
- A breach of contract such as a default or being more than 90 days past due;
- It is probable that the borrower will enter bankruptcy or other financial reorganization.

As of the date of the statement of financial position the fund has not observed any of the above thus no impairment provision has been recognized in the financial statements.

Presentation of allowance for ECL in the statement of financial position

Loss allowances for financial assets measured at amortised cost are deducted from the gross carrying amount of the assets.

Write-offs

The gross carrying amount of a financial asset is written off (either partially or in full) to the extent that there is no realistic prospect of recovery.

2.4.2 Financial liabilities - Classification, subsequent measurement and gains and losses

Financial liabilities are classified as measured at amortised cost. Other financial liabilities are subsequently measured at amortised cost using the effective interest method. Any gain or loss on derecognition is also recognised in profit or loss. Financial liabilities measured at amortised cost include accrued expenses and other payables.

2.4.3 Derecognition

Financial assets

The fund derecognises a financial asset when the contractual rights to the cash flows from the financial asset expire, or it transfers the rights to receive the contractual cash flows in a transaction in which substantially all of the risks and rewards of ownership of the financial asset are transferred or in which the fund neither transfers nor retains substantially all of the risks and rewards of ownership and it does not retain control of the financial asset.

The fund enters into transactions whereby it transfers assets recognised in its statement of financial position, but retains either all or substantially all of the risks and rewards of the transferred assets. In these cases, the transferred assets are not derecognised.



For the year ended 31 March 2023

(In the notes all amounts are shown in Sri Lanka Rupees thousands unless otherwise stated)

2.4.3 Derecognition (Contd.)

Financial liabilities

The fund derecognises a financial liability when its contractual obligations are discharged or cancelled, or expire. The fund also derecognises a financial liability when its terms are modified and the cash flows of the modified liability are substantially different, in which case a new financial liability based on the modified terms is recognised at fair value.

On derecognition of a financial liability, the difference between the carrying amount extinguished and the consideration paid (including any- cash assets transferred or liabilities or liabilities assumed) is recognised in profit or loss.

2.4.4 Offsetting of financial instruments

Financial assets and financial liabilities are offset and the net amount reported in the statement of financial position if, and only if:

- There is a currently enforceable legal right to offset the recognised amounts and
- There is an intention to settle on a net basis, or to realise the asset and settle the liabilities simultaneously.

2.4.5 Cash and cash equivalents

Cash and cash equivalents are defined as cash in hand, demand deposits and short term highly liquid investments, readily convertible to known amounts of cash and subject to insignificant risk of changes in values.

2.4.6 Payables and provisions

Payables are initially recognized at fair value, which is the fair value of the consideration to be paid in the future for goods and service received, whether or not billed to the Trust, and subsequently at amortized cost.

Provisions are recognized when the fund has a present legal or constructive obligation as a result of past events, it is probable that an outflow of resources embodying economic benefits will be required to settle the obligation and a reliable estimate of the amount of the obligation can be made.

2.4.7 Revenue recognition

Revenue is recognized to the extent that it is probable that the future economic benefits will flow to the fund and the revenue can be reliably measured.

Dividend income

Income is recognized when the right to receive the dividend is established, normally being the ex-dividend date.

Interest income

For all financial instruments measured at amortized cost, interest income is recorded using the effective interest rate (EIR), which is the rate that exactly discounts the estimated future cash payments or receipts through the expected life of the financial instrument or a shorter period, where appropriate, to the net carrying amount of the financial asset.

S ASSOCIA

Colombo - 04. Tel: 0115 444 400 ERED ACCOUN

For the year ended 31 March 2023

(In the notes all amounts are shown in Sri Lanka Rupees thousands unless otherwise stated)

2.4.7 Revenue recognition (Contd.)

Unrealised gains / (losses) on financial assets held at fair value through profit or loss

Unrealised gains / (losses) on financial assets held at fair value through profit or loss includes all gains and losses arising from changes in fair value of financial assets held at fair value through profit or loss" as at the reporting date.

Realised gains / (losses) on financial assets held at fair value through profit or loss
Realised gains / (losses) on financial assets held at fair value through profit or loss includes results of buying and selling of quoted equity securities.

2.4.8 Expenditure recognition

All expenses including management fees and trustee fees are recognised in "profit or loss" on accrual basis.

The management participation fee of the fund is as follows:

Management fee

- 1.65% p.a. of Net Asset Value of the Fund

Trustee fee

- 0.25% p.a. of Net Asset Value of the Fund

Custodian fee

- 0.085% p.a. of Net Asset Value of the Fund

2.4.9 Taxation

The provision for income tax is based on the elements of income and expenditure as reported in the financial statements and computed in accordance with the provisions of Inland Revenue Act.

The tax rates and tax laws used to compute the amount are those that are enacted or substantively enacted, at the reporting date. The fund was liable to pay income tax at the rate of 10% in accordance with the Inland Revenue Act No.10 of 2006 for the period up to 31 March 2018 and thereafter, Unit Trusts that conduct eligible investment business are treated as "pass through vehicles" and tax will be payable by unitholders in accordance with the new Inland Revenue Act No. 24 of 2017 as amended by the Inland Revenue (Amendment) Act No. 10 of 2021. Hence the taxation has not been recognised for the current year and previous year.

2.4.10 Unitholders' funds and net assets attributable to unitholders

Unitholders funds have been calculated as the difference between the carrying amounts of the assets and the carrying amounts of the liabilities, other than those due to unitholders, as at the reporting date.

Units can be issued and redeemed based on the fund's net asset value per unit, calculated by dividing the net assets of the fund calculated in accordance with the directives issued by the Securities and Exchange Commission of Sri Lanka, by the number of units in issue.

Dividend to unitholders is declared according to Explanatory Memorandum. Distribution to unitholders and is recognized in the statement of changes in unitholders' funds. Income not distributed is included in net assets attributable to unitholders.



S ASSOCIATE

11, Castle Lane,
Colombo - 04.

TERED ACCOL

Notes to the financial statements For the year ended 31 March 2023

(In the notes all amounts are shown in Sri Lanka Rupees thousands unless otherwise stated)

3. Financial risk management

3.1 Financial risk management objectives, policies and processes

Risks arising from holding financial instruments are inherent in the Fund's activities, and are managed through a process of ongoing identification, measurement and monitoring. The Fund is exposed to credit risk, market risk, and liquidity risk.

Financial instruments of the Fund comprise investments in repurchase agreements, commercial papers, fixed deposits and trading securities for the purpose of generating a return on the investment made by unitholders, in addition to cash at bank, and other financial instruments such as other receivables and other payables, which arise directly from its operations.

The manager is responsible for identifying and controlling the risk that arise from these financial instruments. The Manager agrees policies for managing each of the risks identified below.

The risks are measured using a method that reflects the expected impact on the statement of profit or loss and other comprehensive income and statement of financial position of the Fund from reasonably possible changes in the relevant risk variables. Information about these risk exposures at the reporting date, measured on this basis, is disclosed below.

The manager also monitors information about the total fair value of financial instruments exposed to risk, as well as compliance with established investment mandate limits. These mandate limits reflect the investment strategy and market environment of the Fund, as well as the level of risk that the Fund is willing to accept, with additional emphasis on selected industries. This information is prepared and reported to relevant parties within the Manager on a regular basis as deemed appropriate, including the Fund manager, other key management, Risk and Investment Committees, and ultimately the Trustees of the Fund.

Concentration of risk arises when a number of financial instruments or contracts are entered in to with the same counterparty, or where a number of counterparties are engaged in similar business activities, or activities in the same geographic region, or have similar economic features that would cause their ability to meet contractual obligations to be similarly affected by changes in economics, political or other conditions.

3.1.1 Market risk

Market risk represents the risk that the value of the Fund's investments portfolios will fluctuate as a result of changes in market prices.

This risk is managed by ensuring that all investment activities are undertaken in accordance with established mandate limits and investments strategies. As such, unitholders can manage this risk through their choices of which investment portfolios to participate in.

The Fund uses a range of different Fund managers for investment assets. Where a Unitholder is invested in more than one investment portfolio, this reduces the impact of a particular manager underperforming. Within the underlying investment portfolio, diversification is achieved at a number of levels. The diversified portfolios are invested across a range of investment sectors. Within each sector of the diversified portfolios, the Fund managers invest in a variety of securities.

For the year ended 31 March 2023

(In the notes all amounts are shown in Sri Lanka Rupees thousands unless otherwise stated)

3.1.2 Price risk

Price risk is the risk that the fair value of the fund's investment in trading securities will fluctuate as a result of changes in the price of the fund's investments in trading securities. Price risk exposure arises from the fund's investment portfolios.

The table below shows the impact on the statement of comprehensive income and statement of financial position due to a reasonably possible change in the price of the fund's investment in trading securities in Note 8, with all other variables held constant:

	31-M	ar-23	31-M	ar-22
	Increases/ (decreases) on profit before tax	Increases/ (decreases) on amounts attributable to unitholders	Increases/ (decreases) on profit before tax	Increases/ (decreases) on amounts attributable to unitholders
Change in price of the Fund's investment in trading securities existing as of reporting date:				
+ 10% - 10%	535,350 (535,350)	535,350 (535,350)	376,392 (376,392)	376,392 (376,392)

3.1.3 Interest rate risk

Interest rate risk is the risk that the value of a financial instrument will fluctuate as a result of changes in market interest rates.

The Fund's interest bearing financial assets expose it to risks associated with the effects of fluctuations in the prevailing levels of market interest rates on its financial position and cash flows. The risk is measured using sensitivity analysis. However, due to the short term nature of the instruments of repurchase agreements and trust certificates it is reasonably expected that the fluctuation in interest rate will not materially impact the net assets value of the Fund. The table appended below summarises the Fund's exposure to interest rate risks.

As at 31.03.2023	Floating interest rate	Fixed interest rate	Non- interest bearing	Total
Financial assets				
Cash and cash equivalents		-	2,450	2,450
Financial assets measured at amortised cost		47,026	-	47,026
Financial assets-held at fair value through profit or loss	-	670,898	4,682,600	5,353,498
Other receivables		-	13,687	13,687
Total exposure	-	717,924	4,698,737	5,416,661



For the year ended 31 March 2023

(In the notes all amounts are shown in Sri Lanka Rupees thousands unless otherwise stated)

3.1.3 Interest rate risk (Contd.)

As at 31.03.2022	Floating interest rate	Fixed interest rate	Non- interest bearing	Total
Financial assets				
Cash and cash equivalents	_	•	5,158	5,158
Financial assets measured at amortised cost	•	160,647	-	160,647
Financial assets - held at fair value through profit or loss		306,712	3,457,206	3,763,918
Other receivables			6,457	6,457
Total exposure	<u>-</u>	467,359	3,468,821	3,936,180

3.1.4 Credit risk

Credit risk is the risk that the counterparty to the financial statement will fail to discharge an obligation and cause the Fund to incur a financial loss.

The Fund's exposure to credit risk from its financial assets arises from default of the counterparty, with the current exposure equal to the fair value of these instruments as detailed below. It is the Fund's policy to enter into financial instruments with reputable counterparties. The details are as follows:

(i) Debt securities

The fund invests in debt securities which have an investment grade categorization as rated by ICRA Lanka and Fitch Ratings. An analysis of debt by rating is set out in the table below.

	31.0	3.2023	31.03.2022
Treasury bills			
Rating			
Risk free		670,898	221,366
Repurchase agreements			
Rating		_	160,648
Risk free			
Commercial papers			
Rating			
A (ICRA)			54,386
BBB+ (ICRA)			_
A (ICRA)		_	
BB+ (ICRA)	ASSAS ASSAS		30,960
BBB- (ICRA)	S JM S ASSOCIATE	_	-
	* (#11, Castle Lane, Colombo - 04		
Fixed deposits			
BBB- (ICRA)	THE OTIS 444 400 MES	-	-
AA-	ACCOUNTY	-	-
Total		670,898	467,360

For the year ended 31 March 2023

(In the notes all amounts are shown in Sri Lanka Rupees thousands unless otherwise stated)

3.1.4 Credit risk (Contd.)

(ii) Cash and cash equivalents

The exposure to credit risk for cash and cash equivalents is low as all counter-parties have a rating of AAA as determined by the ICRA Lanka.

In accordance with the fund's policy, the investment manager monitors the fund's credit position on a daily basis.

3.1.5 Liquidity risk

Liquidity risk is the risk that the fund may not be able to generate sufficient cash resources to settle its obligations in full as they fall due or can only do so on terms that are materially disadvantageous.

The fund is exposed to daily cash redemptions of redeemable units. It therefore, primarily holds investments that are traded in an active market and can be readily disposed. Only a limited proportion of its assets are held in investments not actively traded on a stock exchange.

Units are redeemed on demand at the unit holder's option. However, the Board of Directors do not envisage that the contractual maturity disclosed in the table below will be representative of the actual cash outflows, as holders of these instruments typically retain them for the medium to long term.

The table below analyses the fund's non-derivative financial liabilities into relevant maturity groupings based on the remaining period at the end of the reporting period. The amounts in the table are the contractual undiscounted cash flows.

As at 31.03.2023	Less than 1 month	1-6 months	6-12 months	Total
Payables		30,388	10,996	41,384
Amount payable on unit redemption	57	-	-	57
Contractual cash flows	57	30,388	10,996	41,441
As at 31.03.2022				
Payables	-	25,429	10,994	36,423
Amount payable on unit redemption	453		-	453
Contractual cash flows	453	25,429	10,994	36,876

3.1.6 Capital risk management

The Fund considers its net assets attributable to Unitholders as capital, notwithstanding net assets attributable to Unitholders are classified as a liability. The amount of net assets attributable to Unitholders can change significantly on a daily basis as the Fund is subject to daily applications and redemptions at the discretion of Unitholders.

Daily applications and redemptions are reviewed relative to the liquidity of the Fund's underlying assets on a daily basis by the Management Company. Under the terms of the Unit Trust Code, the Management Company has the discretion to reject an application for units and to defer redemption of units if the exercise of such discretion is in the best interests of unitholders.

Colombo - 04. Tel: 0115 444 400

PTERED AC

Amount

Notes to the financial statements

For the year ended 31 March 2023

(In the notes all amounts are shown in Sri Lanka Rupees thousands unless otherwise stated)

3.1.6 Capital risk management (Contd.)

Following being the disclosures of Unitholders' Funds;

The movement in the Unitholder's Funds as at 31 March 2023.

		Amount
i	In terms of value	
	Unitholders' Funds as at 01 April 2022	3,899,023
	Increase/ decrease in net assets attributable to unitholders	1,810,733
	Received on unit creations	746
	Distributions to unitholders	-
	Payments on unit redemptions	(335,613)
	Unitholders' funds at the end of the year	5,374,889
ii	In terms of No. of units	
	Opening no of units as at 01 April 2022	168,921,765
	Closing no of units as at 31 March 2023	158,950,597

3.2 Fair value estimation

The carrying amounts of the fund's assets and liabilities at the end of each reporting period approximate their fair values.

Financial assets and liabilities held at fair value through profit or loss are measured initially at fair value including any transaction costs that are directly attributable to the acquisition or issue of the financial asset or financial liability. Transaction costs on financial assets and financial liabilities at fair value through profit or loss are added to the value of the asset or liability. Subsequent to initial recognition, all instruments held at fair value through profit or loss are measured at fair value with changes in their fair value recognized in profit or loss.

(i) Fair value in an active market

The fair value of financial assets and liabilities traded in active markets is based on their quoted market prices at the end of the reporting period without any deduction for estimated future selling costs.

The fund values its investments in accordance with the accounting policies set out in note 2.4.1 For the majority of its investments, the fund relies on information provided by independent pricing services for the valuation of its investments.

A financial instrument is regarded as quoted in an active market if quoted prices are readily and regularly available from an exchange, dealer, broker, industry group, pricing service, or regulatory agency, and those prices represent actual and regularly occurring market transactions on an arm's length basis.



Notes to the financial statements For the year ended 31 March 2023

(In the notes all amounts are shown in Sri Lanka Rupees thousands unless otherwise stated)

3.2 Fair value estimation (Contd.)

(ii) Fair value in an inactive or unquoted market

The fair value of financial assets and liabilities that are not traded in an active market is determined using valuation techniques. These include the use of recent arm's length market transactions, reference to the current fair value of a substantially similar other instrument, discounted cash flow techniques, option pricing models or any other valuation technique that provides a reliable estimate of prices obtained in actual market transactions.

Where discounted cash flow techniques are used, estimated future cash flows are based on management's best estimates and the discount rate used is a market rate at the end of the reporting period applicable for an instrument with similar terms and conditions.

Some of the inputs to these models may not be market observable and are therefore estimated based on assumptions.

The output of a model is always an estimate or approximation of a value that cannot be determined with certainty, and valuation techniques employed may not fully reflect all factors relevant to the positions the fund holds. Valuations are therefore adjusted, where appropriate, to allow for additional factors including liquidity risk and counterparty risk.

The carrying value less impairment provision of other receivables and payables are assumed to approximate their fair values. The fair value of financial liabilities for disclosure purposes is estimated by discounting the future contractual cash flows at the current market interest rate that is available to the fund for similar financial instruments.

3.3 Fair value hierarchy

(i) Classification of financial assets and financial liabilities

The fund classifies fair value measurements using a fair value hierarchy that reflects the subjectivity of the inputs used in making the measurements. The fair value hierarchy has the following levels:

- Quoted prices (unadjusted) in active markets for identical assets or liabilities (level 1)
- Inputs other than quoted prices included within level 1 that are observable for the asset or liability, either directly (that is, as prices) or indirectly (that is, derived from prices) (level 2).
- Inputs for the asset or liability that are not based on observable market data (that is, unobservable inputs) (level 3).

The level in the fair value hierarchy within which the fair value measurement is categorized in its entirety is determined on the basis of the lowest level input that is significant to the fair value measurement in its entirety. For this purpose, the significance of an input is assessed against the fair value measurement in its entirety. If a fair value measurement uses observable inputs that require significant adjustment based on unobservable inputs, that measurement is a level 3 measurement. Assessing the significance of a particular input to the fair value measurement in its entirety requires judgment, considering factors specific to the asset or liability.

Colombo - 04. Tel: 0115 444 400 TERED ACCOUNT

For the year ended 31 March 2023

(In the notes all amounts are shown in Sri Lanka Rupees thousands unless otherwise stated)

3.3 Fair value hierarchy (Contd.)

(i) Classification of financial assets and financial liabilities (Contd.)

The determination of what constitutes 'observable' requires significant judgement by the responsible entity. The responsible entity considers observable data to be that market data that is readily available, regularly distributed or updated, reliable and verifiable, not proprietary, and provided by independent sources that are actively involved in the relevant market.

The tables below set out the trust's financial assets and liabilities (by class) measured at fair value according to the fair value hierarchy at 31 March 2023.

Financial assets fair value through profit or loss

	Level 1	Level 2	Level 3	Tota
As at 31 March 2023				
- Equity shares	4,682,600	_		4,682,600
- Commercial papers		•	_	
- Treasury bills	<u>-</u>	670,898	-	670,898
Total	4,682,600	670,898	-	5,353,498
As at 31 March 2022				
- Equity shares	3,457,206		_	3,457,206
- Commercial papers	-	85,346		85,346
- Treasury bills		221,366		221,366
Total	3,457,206	306,712	=	3,763,918

Investments whose values are based on quoted market prices in active markets, and therefore classified within level 1, include active listed equities, certain unlisted unit trusts, exchange traded derivatives.

Financial instruments that trade in markets that are not considered to be active but are valued based on quoted market prices, dealer quotations or alternative pricing sources supported by observable inputs are classified within level 2. As level 2 investments include positions that are not traded in active markets and/or are subject to transfer restrictions, valuations may be adjusted to reflect illiquidity and/or non-transferability, which are generally based on available market information.

Investments classified within level 3 have significant unobservable inputs, as they are infrequently traded. Level 3 instruments include corporate debt securities and certain unlisted investments. As observable prices are not available for these securities, the responsible entity has used valuation techniques to derive fair value.



For the year ended 31 March 2023

(In the notes all amounts are shown in Sri Lanka Rupees thousands unless otherwise stated)

	2022/2023	2021/2022
Interest income		
Interest on repurchase agreements	17,178	10,164
Interest income on bank (call) deposits	1,548	3,016
Interest on commercial papers	1,108	13,967
Interest income on treasury bills (secondary)	3,842	_
Interest income on treasury bills	92,256	2,116
	115,932	29,263
Net realized gain on financial assets held at t	fair value through profit or loss	
tree realized gain on imanetal assets field at i	2022/2023	2021/2022
	2022/2023	2021/2022
Proceeds on sale of investments	525,888	365,207
Average cost of investments sold	(303,171)	(250,571)
Net realized gain on Treasury Bill	60	-
	222,777	114,636
	31.03.2023	31.03.2022
Cash and cash equivalents		
Cash at bank - Bank of Ceylon	2,450	5,158
	2,450	5,158
Bank of Ceylon is the custodian of Ceybank Un	nit Trust Fund.	
	31.03.2023	
0.1	01.00.2020	31.03.2022
Dividend receivables	6,708	31.03.2022 4,776
Dividend receivables Share application receivables	6,708	4,776
Dividend receivables Share application receivables	6,708 - 6,979	4,776 - 1,681
Other receivables Dividend receivables Share application receivables Receivables on equity shares sales	6,708	4,776
Dividend receivables Share application receivables	6,708 - 6,979	4,776 - 1,681
Dividend receivables Share application receivables Receivables on equity shares sales	6,708 - 6,979 13,687 31.03.2023	4,776 - 1,681 6,45 7
Dividend receivables Share application receivables Receivables on equity shares sales Financial assets - fair value through profit on	6,708 	4,776 - 1,681 6,45 7
Dividend receivables Share application receivables Receivables on equity shares sales Financial assets - fair value through profit on	6,708 	4,776 - 1,681 6,45 7
Dividend receivables Share application receivables Receivables on equity shares sales Financial assets - fair value through profit on Held for trading Investment in equity shares (note 8 (a))	6,708 6,979 13,687 31.03.2023 r loss	4,776 - 1,681 6,457 31.03.2022
Dividend receivables Share application receivables	6,708 6,979 13,687 31.03.2023 r loss 4,682,600 * #11, Castle Lane, Colombo - 04 * Colombo - 04	4,776 - 1,681 6,457 31.03.2022
Dividend receivables Share application receivables Receivables on equity shares sales Financial assets - fair value through profit of the Held for trading Investment in equity shares (note 8 (a)) Commercial papers (note 08 (b))	6,708 6,979 13,687 31.03.2023 r loss 4,682,600	4,776 - 1,681 6,457 31.03.2022 3,457,206 85,346

Notes to the financial statements

For the year ended 31 March 2023
(In the notes all amounts are shown in Sri Lanka Rupees thousands unless otherwise stated)

8. Financial assets - fair value through profit or loss

a) Investment in equity shares

As at 31 March 2023	No. of shares	Market value	Percentage net assets of total
Company			
Banks			
Pan Asia Banking Corporation Limited	126	1,579	0.03%
Commercial Bank of Ceylon PLC	920	58,483	1.09%
Union Bank Of Colombo PLC	25	227	0.00%
Seylan Bank Limited	296	6,667	0.12%
Sampath Bank Limited.	244	12,804	0.24%
Nations Trust Bank PLC	39	2,466	0.05%
Sanasa Development Bank	1,539	38,635	0.72%
•	3,189	120,861	2.25%
Food Povonogoo and Takasas			
Food Beverages and Tobacco	1.040	50.005	
Kelani Valley Plantations Limited Kahawatte Plantations Ltd	1,040	73,285	1.36%
Kanawatte Flantations Ltd	3,109	62,484	1.16%
	4,148	135,768	2.53%
Capital Goods			
Royal Ceramics Lanka PLC	534	14,739	0.27%
Hayleys PLC	538	38,744	0.72%
John Keells Holdings PLC	356	49,789	0.93%
Central Industries PLC	88	448,960	8.35%
Lanka Walltiles PLC	423	20,368	0.38%
Hemas Holdings PLC	506	32,880	0.61%
Vallibel One PLC	5,472	200,266	3.73%
Softlogic Holdings PLC	49	775	0.01%
Access Engineering PLC	702	9,970	0.19%
5 5	8,668	816,489	15.19%
Diversified Holdings			
Merchant Bank of Sri Lanka	11 700	40.116	0.750/
Peoples Leasing & Finance PLC	11,799	40,116	0.75%
reopies Leasing & Finance LEC	11 802	1,816	0.03%
	11,803	41,932	0.78%
Transportation			
Expo Lanka Holdings PLC	373	51,520	0.96%
Chriss World Limited	775	8,215	0.15%
	1,148	59,735	1.11%
Consumer Durables and Apparel			
Tee jay Lanka PLC	ASSOCI 187	5,996	0.11%
Hela Apparel Holdings Limited	2.945	23,562	0.44%
	# 11, Castle Lane, 20122	29,557	0.55%
	Tel: 0115 444 400 COUNTAINS		3,55 /0

Notes to the financial statements

For the year ended 31 March 2023

(In the notes all amounts are shown in Sri Lanka Rupees thousands unless otherwise stated)

8. Financial assets - fair value through profit or loss (Contd.)

a) Investment in equity shares (Contd.)

6,124 6,124 334 334 196 5,306 10,779 37 8,979	363,759 363,759 2,770 2,770 11,731 239,826 106,717 880	0.05% 0.05% 0.22% 4.46% 1.99%
334 334 334 196 5,306 10,779 37	2,770 2,770 2,770 11,731 239,826 106,717	0.05% 0.05% 0.22% 4.46% 1.99%
334 334 334 196 5,306 10,779 37	2,770 2,770 2,770 11,731 239,826 106,717	0.05% 0.05% 0.22% 4.46% 1.99%
334 334 196 5,306 10,779 37	2,770 2,770 11,731 239,826 106,717	0.05% 0.05% 0.22% 4.46% 1.99%
196 5,306 10,779 37	2,770 11,731 239,826 106,717	0.05% 0.22% 4.46% 1.99%
196 5,306 10,779 37	2,770 11,731 239,826 106,717	0.05% 0.22% 4.46% 1.99%
196 5,306 10,779 37	2,770 11,731 239,826 106,717	0.05% 0.22% 4.46% 1.99%
5,306 10,779 37	239,826 106,717	4.46% 1.99%
5,306 10,779 37	239,826 106,717	4.46% 1.99%
10,779 37	239,826 106,717	4.46% 1.99%
10,779 37	106,717	1.99%
37		
8 979		0.02%
	395,075	7.35%
25,297	754,229	7.35%
5.161	885 169	16.47%
		0.07%
12		0.00%
5,296	888,889	0.00%
3.014	340,636	6.34%
3,014	340,636	6.34%
1,783	12,836	0.24%
1,783	12,836	0.24%
142	6,479	0.12%
65		0.06%
344		0.05%
1,000		0.30%
5,530		1.50%
7,082	109,295	1.50%
	5,161 123 12 5,296 3,014 3,014 1,783 1,783 1,783	25,297 754,229 5,161 885,169 123 3,494 12 226 5,296 888,889 3,014 340,636 3,014 340,636 1,783 12,836 1,783 12,836 142 6,479 65 3,255 344 2,824 1,000 16,000 5,530 80,736

11, Castle Lane, Colombo - 04. Tel: 0115 444 400

PYERED ACCOUNT

Notes to the financial statements For the year ended 31 March 2023

(In the notes all amounts are shown in Sri Lanka Rupees thousands unless otherwise stated)

8. Financial assets - fair value through profit or loss (Contd.)

a) Investment in equity shares (Contd.)

As at 31 March 2023	No. of shares	Market value	Percentage net
Company			
Real Estate			
C T Land Development PLC	2	45	0.00%
Equity Two Ltd	2,202	83,657	1.56%
Colombo Land & Development Company PLC	18,896	379,804	7.07%
Prime Lands Residencies Limited	1,000	8,000	0.15%
	22,099	471,507	0.15%
Retailing			
Kapruka Holdings Limited	958	7,955	0.15%
	958	7,955	0.15%
Software & Services			
Hsenid Business Solutions Limited	3,009	44,533	0.83%
	3,009	44,533	0.83%
Telecommunication Services			
Sri Lanka Telecom PLC	9,647	906,801	16.87%
Dialog Axiata PLC	724	7,527	0.14%
	10,371	914,329	0.14%
Utilities			
Lvl Energy Fund PLC	1,117	7,482	0.14%
Laugfs Power Limited	123	1,030	0.02%
Laugfs Power Limited -Non Voting	12	84	0.00%
Windforce Limited	100	1,650	0.03%
	1,351	10,245	0.03%
		5,125,326	45.96%



Notes to the financial statements

For the year ended 31 March 2023
(In the notes all amounts are shown in Sri Lanka Rupees thousands unless otherwise stated)

8. Financial assets - fair value through profit or loss (Contd.)

a) Investment in equity shares (Contd.)

As at 31 March 2022	No. of shares	Market value	Percentage net assets of total
Company			
Banks			
Pan Asia Banking Corporation Limited	126	1,364	0.03%
Commercial Bank of Ceylon PLC	868	54,452	1.40%
Union Bank Of Colombo PLC	25	189	0.00%
Seylan Bank Limited	274	6,803	0.17%
Sampath Bank Limited.	238	10,900	0.28%
Nations Trust Bank PLC	36	1,638	0.04%
Sanasa Development Bank	1,539	45,408	1.16%
	3,108	120,754	3.10%
Food Beverages and Tobacco			
Kahawatte Plantations Ltd	5,733	130,720	3.35%
Kelani Valley Plantations Limited	1,040	60,603	1.55%
Lucky Lanka Milk Processing Company PLC	1,800	1,440	0.04%
	8,573	192,763	4.94%
Capital Goods			
Royal Ceramics Lanka PLC	534	21,734	0.56%
Hayleys PLC	368	28,283	0.73%
John Keells Holdings PLC	356	51,567	1.32%
Central Industries PLC	73	7,192	0.18%
Lanka Walltiles PLC	423	29,514	0.76%
Hemas Holdings PLC	331	15,288	0.39%
Vallibel One PLC	5,472	219,964	5.64%
Softlogic Holdings PLC	49	1,833	0.05%
Access Engineering PLC	702	10,531	0.27%
	8,308	385,906	9.90%
Diversified Holdings			
Merchant Bank of Sri Lanka	11,799	60,175	1.54%
Peoples Leasing & Finance PLC	4	29	0.00%
	11,803	60,204	1.54%
Transportation			
Expo Lanka Holdings PLC	373	77,560	1.99%
Chriss World Limited	775	9,378	0.24%
ASS.	1 1 1 1 0	86,938	2.23%

#11, Castle Lane, Colombo - 04. Tel: 0115 444 400

CHARTERED ACCOU

Notes to the financial statements

For the year ended 31 March 2023
(In the notes all amounts are shown in Sri Lanka Rupees thousands unless otherwise stated)

8. Financial assets - fair value through profit or loss (Contd.)

a) Investment in equity shares (Contd.)

No. of shares	Market value	Percentage ne assets of total
187	7,457	0.19%
		0.97%
		1.17%
6,124	354,573	9.09%
6,124	354,573	9.09%
3 014	151 327	3.88%
		3.88%
3,011	101,027	2.007
106	6.052	0.18%
		6.75%
		2.21%
		0.02%
		8.52%
		17.67%
		0.00%
		2.15%
		12.07%
		0.18%
22,099	561,104	14.39%
142	3,745	0.10%
65	2,207	0.06%
344	2,514	0.06%
1,000	15,900	0.41%
4,010	39,695	1.02%
5,562	64,061	1.64%
1,117	9.492	0.24%
123		0.03%
12	96	0.00%
	, ,	0.007
ne, * 100	1,590	0.04%
	187 2,945 3,133 6,124 6,124 6,124 3,014 3,014 196 5,458 10,779 37 8,979 25,449 2 2,202 18,896 1,000 22,099	187 7,457 2,945 37,993 3,133 45,450 6,124 354,573 6,124 354,573 3,014 151,327 3,014 151,327 196 6,953 5,458 263,070 10,779 86,236 37 594 8,979 332,222 25,449 689,075 2 43 2,202 83,657 18,896 470,504 1,000 6,900 22,099 561,104 142 3,745 65 2,207 344 2,514 1,000 15,900 4,010 39,695 5,562 64,061

For the year ended 31 March 2023

(In the notes all amounts are shown in Sri Lanka Rupees thousands unless otherwise stated)

8. Financial assets - fair value through profit or loss (Contd.)

a) Investment in equity shares (Contd.)

As at 31 March 2022	No. of shares	Market value	Percentage net
Company			
Energy			
Lanka IOC PLC	5,172	159,292	4.09%
Laugfs Gas PLC	123	2,207	0.06%
Laugfs Gas PLC (non Voting)	12	136	0.00%
		161,635	4.15%
Commercial & Professional Services			
Exterminators Limited	316	1,642	0.04%
		1,642	0.04%
Insurance			
LOLC General Insurance Limited	1,783	12,658	0.32%
		12,658	0.32%
Retailing			
Kapruka Holdings Limited	958	6,709	0.17%
		6,709	0.17%
Software & Services			
HSENID Business Solutions Limited	638	11,491	0.29%
		11,491	0.29%
Telecommunication Services			
Sri Lanka Telecom PLC	15,222	531,236	13.62%
Dialog Axiata PLC	724	7,238	0.19%
		538,474	13.81%
Total		3,457,204	89%

An overview of the risk exposures and fair value measurements relating to financial assets at fair value through profit or loss is included in note 3.



For the year ended 31 March 2023

(In the notes all amounts are shown in Sri Lanka Rupees thousands unless otherwise stated)

8. Financial assets - fair value through profit or loss (Contd.)

b) Investment in commercial papers

31.03.2023	Yield	Investment date	Maturity date	Cost	Carrying value
	-	-			-
				_	-
31.03.2022					
LOLC	8.50%	8-Jun-21	8-Jun-22	51,611	51.00
Janashakthi Ltd.	9.30%	9-Jun-21	9-Jun-22		54,386
Janashakthi Ltd.	10.50%		The Control of the Co	10,000	10,595
Btd.	10.3076	21-Jan-22	21-Apr-22	20,000	20,365
				81,611	85,346

e) Net change in unrealised gain/ (loss) on financial assets	31.03.2023	31.03.2022
Cost of investment in equity shares Market value of investment in equity shares Net change in unrealised gain on investment in equity shares - B/F Net change in unrealised (gain)/ loss on investment in equity shares Net change in unrealised loss on investment in commercial papers	4,104,186 4,682,025 (865,476) (1,443,446)	4,318,818 3,457,206 (705,111) 156,501
Net change in unrealised gain on investment in treasury bills Secondary Net change in unrealised (gain)/loss on investment in treasury bills Primary	(274)	
Timaty	(2,423)	622
	(1,446,144)	158,114

9. Financial assets measured at amortised cost Repurchase agreements (note 09 (a))

* 11, Castle Lane, Colombo - 04. Tel: 0115 444 400	31.03.2023	31.03.2022
ERED ACCOUNT	47,026	160,647
	47,026	160,647

a) Investments in repurchase agreements

31.03.2023	Yield	Investment date	Maturity date	Cost	Carrying value
National Saving Bank	20.50%	31-Mar-23	4-Jun-23	47,000	47,026
				47,000	47,026
31.03.2022					
Acuity Securities Ltd	8.78%	28-Mar-22	11-Apr-22	100,000	100,096
NSB Fund Management	8.25%	28-Mar-22	4-Apr-22	55,000	55,050
Bank of Ceylon	6.25%	31-Mar-22	1-Apr-22	5,500	5,501
				160,500	160,647

For the year ended 31 March 2023

(In the notes all amounts are shown in Sri Lanka Rupees thousands unless otherwise stated)

10.	Tax receivable	31.03.2023	31.03.2022
	Tax receivable Impairment allowance for tax receivables	20,786	20,786
	impartment anowance for tax receivables	(20,786)	(20,786)
		-	

Payable on equity share purchases	8 2,941	8	
Unclaimed redemptio	ns	330	280
Audit fee payable		10,989	10,987
Management fee, trus Other payables	at fee and custodian fee	27,447	25,429
Payables		31.03.2023	31.03.2022

12. Net assets attributable to unitholders

Movements in the number of units and net assets attributable to unitholders during the year were as follows:

	31.03.2023		31.03.2022	
	Units	Rs.	Units	Rs.
Opening capital balance Applications Redemptions Distributions to unitholders Increase in net assets attributable to unitholders	168,921,764 29,009 (10,000,177)	3,899,023 746 (335,614)	170,174,326 377,757 (1,630,319)	3,935,096 11,326 (45,227)
Closing balance	150.050.505	1,810,733		(2,172)
	158,950,596	5,374,888	168,921,764	3,899,023
Net assets attributable to unitholders	158,950,596 158,950,596	5,374,888 5,374,888	168,921,764 168,921,764	3,899,023 3,899,023

	2022/2023		2021/2022	
	No of Units	Rs. '000	No of Units	Rs. '000
Distributions	-	_		

As stipulated within the trust-deed, each unit represents a right to an individual share in the trust and does not extend to a right to the underlying assets of the trust. There are no separate classes of units and each unit has the same rights attaching to it as all other units of the trust.

The creation price was at Rs. 35.75 per unit (31 March 2022-Rs. 24.41) and the redemption price was at Rs. 33.57 per unit (31 March 2022 - Rs. 22.91) as at 31 March 2023.

11, Castle Lane, Colombo - 04. Tel: 0115 444 400

For the year ended 31 March 2023

(In the notes all amounts are shown in Sri Lanka Rupees thousands unless otherwise stated)

12. Net assets attributable to unitholders (Contd.)

12.1 Reconciliation between the net asset value as per financial statements and the published net asset value

	31.03.2023	31.03.2022
Published net asset value	5,374,643	3,899,023
Being recording of audit fee adjustment entry for the year	(330)	
Adjustment to divided income	575	
Net asset value as per financial statements	5,374,889	3,899,023

13. Related party transactions

The following have been identified as related parties to Ceybank Unit Trust Fund in accordance with LKAS 24 - Related party disclosures.

a) Management entity

The management entity of Ceybank Unit Trust is Ceybank Asset Management Limited.

b) Key management personnel

i) Directors

Key management personnel includes persons who are directors of Ceybank Asset Management Limited at any time during the financial year.

- Mr. Gunapala Wickramage (Chairman)
- Mr. I.C.C. Ferdinands (CEO/Executive Director)
- Mr. G.A. Jayashantha
- Mr. R.M.N. Jeewantha
- Mr. A.D. Perera
- Ms. Vasantha Govindan
- Ms. W. Sriyani Kulasignhe

ii) Other key management personnel

There were no other persons with responsibility for planning, directing and controlling the activities of the fund, directly or indirectly during the financial year.

c) Key management personnel unit holdings

The key management personnel of Ceybank Asset Management Ltd. held units in the fund as follows:

No of units held opening	No of units held closing	Fair value of investment	Distribution paid
			by the fund
GASSOC		Rs.'000	Rs.'000

31 March 2023

31 March 2022



For the year ended 31 March 2023

(In the notes all amounts are shown in Sri Lanka Rupees thousands unless otherwise stated)

13. Related party transactions (Contd.)

d) Key management personnel compensation

Key management personnel are paid by Ceybank Asset Management Limited. Payments made from the fund to Ceybank Asset Management Limited do not include any amounts directly attributable to the compensation of key management personnel.

e) Other transactions within the Trust

Apart from those details disclosed in this note, no key management personnel have entered into a material contract with the trust during the financial year and there were no material contracts involving key management personnel's interest existing at year end.

f) Related party unit holding

The management company of Ceybank Unit Trust held units in the fund as follows:

31 March 2023	No of units held opening	No of units held closing	Fair value of investment	Transaction value during the year	Distribution paid by the fund
			Rs.'000	Rs.'000	Rs.'000
Ceybank Asset					
Management Ltd.	6,007,535	6,007,535	201,673	<u>-</u>	<u>-</u>

g) Transactions with and amounts due to related parties

The fees charged by the management company and trustee for services provided during the year and the balances outstanding from such dues as at year end are as disclosed below:

	Charge for the year		Balance outstanding	
	2023	2022	31.03.2023	31.03.2022
Management fee	76,192	76,147	21,413	21,148
Trustee fee	11,544	11,537	3,559	3,195
Custodian fee	3,925	3,923	2,475	1,086
	91,661	91,607	27,447	25,429

14. Contingent assets and liabilities and commitments

There were no significant commitments and/or contingent liabilities existing as at the reporting date which require adjustments to or disclosures in the financial statements.

15. Events occurring after the reporting period

No significant events have occurred after the reporting period which require adjustments to or disclosures in the financial statements.

11, Castle Lane, Colombo - 04.

CEYBANK UNIT TRUST FUND

Annual Report & Accounts 2022/23 MANAGEMENT TEAM

(As at 31st March 2023)

CEYBANK ASSET MANAGEMENT LTD

MANAGEMENT TEAM

CEO / EXECUTIVE DIRECTOR

Ian Ferdinands Chartered Marketer Certified e Marketer MBA (Finance)

General Manager

Ravindra Hettiarachchi Chartered Finalist (ICASL) B.Sc (Mgt) Sp. Hons MBA

Assistant Accountant

Ramesh Lakshan Perera B.B.Mgt.Accounting (Sp.)

Marketing Manager

Kumudu Kekirideniya Dip.in Marketing (UK), MICM (UK)

IT Manager

Sameera Fernanndo

Fund Manager

Kanchana Karannagoda B.Sc. B. Admin. Sp. (Finance) Hons CIMA, CGMA

Registrar

Pamudi Kariyawasam

CEYBANK UNIT TRUST FUND Annual Report & Accounts 2022/23

DECLARATION BY TRUSTEES AND MANAGING COMPANY

Declaration by Trustees and Management Company as per SEC circular No 02/2009 on Guidelines for Trustees and Management Companies of Unit Trust Funds.

National Savings Bank the Trustee and Ceybank Asset Management Ltd the Managers of Ceybank Unit Trust Funds hereby declare that;

- 1. The requirements of the Guidelines for Trustees and Managing Companies of Unit Trust Funds set by the Securities and Exchange Commission of Sri Lanka have been complied with during the year.
- 2. The transactions were and will be carried out at arm's length basis and on terms which are best available for the Fund, as well as act, at all times, in the best interest of the fund's unit holders.

NATIONAL SAVINGS BANK TRUSTEE

pcccka foxoa AUTHORIZED SIGNATORIES
Trustee to

Ceybank Unit Trust Funds

General Manager/Compliance Officer Ceybank Asset Management Ltd





Managers of the Ceybank Unit Trust Funds

No 85, York Street, Colombo -1