INTERIM REPORT

30 SEPTEMBER 2014

CEYBANK CENTURY GROWTH FUND

Managed By



Ceybank Century Growth Fund

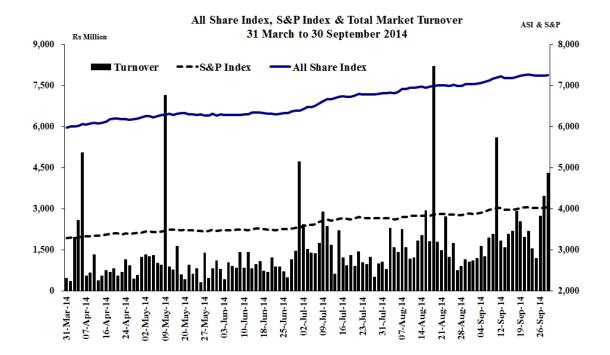
Manager's half yearly report for the period ended 30th September 2014

We have great pleasure in presenting the half yearly report of Ceybank Century Growth Fund for the 6 months ended 30th September 2014.

The stock market appreciated considerably as indicated by the two market indexes. The Net Asset Value per unit of your Fund appreciated by 24.57% during the period under review, outperforming both indexes. During the same period the S&P Index increased 23.12% while the ASI appreciated 21.51%. The net asset value per unit amounted to Rs 73.34 as at 30th September 2014. Your Fund distributed a dividend of Rs 2.00 per unit totaling Rs 33.18 million to the unit holders in May 2014.

Capital Market Performance

The Colombo Bourse increased steadily during the period under review.

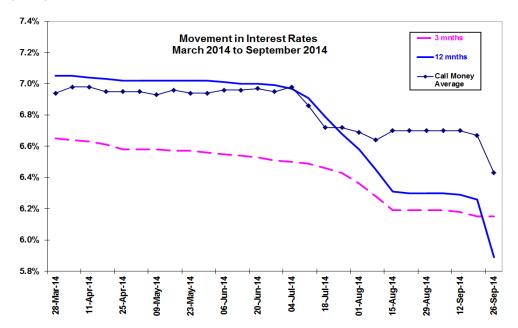


The Stock market remained positive during the six month period, as foreign investors continued to buy into the market. Net foreign inflows for the six months ending September 2014, was approximately Rs 13 Billion.

The ASI closed at 7,252.14 up by 1,283 points while the S& P Index was at 4,038.30 up by 758 points for the six month period ended 30th September 2014.

The Country's foreign reserve position remained stable. Gross official reserves stood at US\$ 8.5 billion as at end September 2014. The Exchange rate (Rs/US\$) which was at Rs. 130.73 on 31st March 2014, appreciated marginally and was quoted at Rs 130.42 as at 30th September 2014.

The Sri Lankan economy recorded a GDP growth of 7.8% (YOY) for the second quarter of 2014. Contributions coming from the Agriculture sector (6.5%) Industry sector (12.2%) and Services (5.8%).

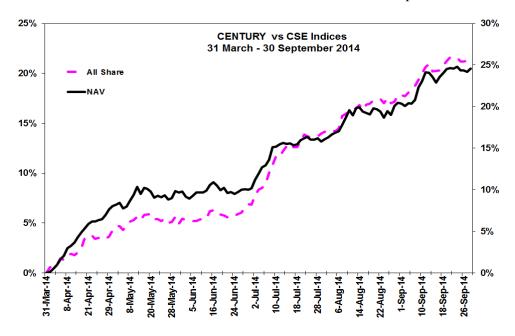


Average Annual Inflation measured by the CCPI declined from 5.7% in March 2014 to 4.2% in September 2014. Market Interest rates moved down gradually until August, before dropping sharply during August and September on increased market liquidity. The 12 month Treasury bill yields dropped from 7.05% in March to 5.89% as at end September 2014.

Overnight call money traded within a band of 5.5% and 7.00% p.a. The Central Bank kept policy rates unchanged. The standing deposit facility remains at 6.5% while the standard lending facility remains at 8.00%. Commercial Banks statutory reserve ratio (SRR) too remained unchanged at 6.00%.

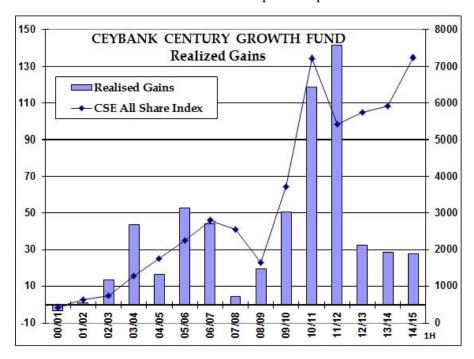
Fund Performance

The Net Asset Value per unit of your Fund appreciated by 24.57% during the half year period under review. The total net assets stood at Rs. 1,183 million as at 30th September 2014



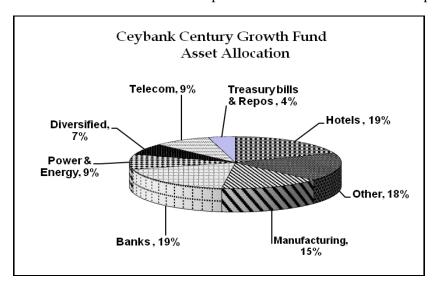
The Fund generated dividend income of Rs 20.31 million down 26% from Rs 27.50 million in the previous year. Interest income was down to Rs 1.17 million from 3.48 million in the corresponding period due to the drop in interest rates. Expenses increased from 10.47 million to 11.33 million.

The Fund realized Rs 27.67 million as capital gains from sale of equity during the period, up 91% from the Rs 14.43 million recorded in the previous period.



The market value of the portfolio was Rs 1,183 million as at 30^{th} September 2014 up from Rs 1,024 million in March 2014.

In line with its growth objective, the Fund is remains fully invested as at 30th September 2014, maintaining a relatively high level of equity exposure. We will continue to make changes in the Asset allocation in a manner that is compatible with our view and market expectations.



Your Fund investments are diversified across fundamentally strong companies with a medium to long term outlook, in Hotel, Banking, Manufacturing, Telecommunication and Diversified sectors as

depicted in the chart. We expect these stocks to perform well in the medium term adding further value to your investment.

Future Outlook

We expect the Sri Lankan economy to continue in its positive trajectory. Growth is expected from development of infrastructure, tourism, retail and banking sectors. We expect the economy to grow by around 7.5% for 2014 and around 8% for 2015. The need for large foreign investments and attracting them continues to be a challenge. While the trade gap has been contained, increased consumption could further increase imports and is a matter of concern. Decreasing crude oil prices however is a positive factor.

Inflation could be expected to remain at the current levels. Market liquidity and low inflation would also keep market interest rates unchanged. However rates could increase gradually if there is a substantial demand for credit to the private sector. We expect the stock market to grow at a sustainable level with some sectors performing better than their counterparts. We intend identifying the growth sectors and companies in order to position the Fund to take advantage, by investing in these areas of growth which will translate value to your investment.

K L Hewage Chairman

30th September 2014

/spenson

CEYBANK CENTURY GROWTH FUND

Statement of comprehensive income

(all amounts in Sri Lanka Rupees thousands)

	Six months ended 30'th	Six months ended 30'th September	
	2014	2013	
Income			
Dividend	20,314	27,502	
Interest income from financial assets not held at fair value through profit or loss	1,177	3,481	
Net realized gain on financial assets held at fair value through profit or loss	27,672	14,433	
Net change in unrealized Gain (loss) on financial assets held at fair value through profit or loss	209,572	(45,155)	
Total investment income	258,735	261	
Expenses			
Management fee	(9,276)	(8,442)	
Trustee & custodian fee	(1,883)	(1,714)	
Other expenses	(179)	(319)	
	(11,338)	(10,475)	
Net operating profit / (loss)	247,397	(10,214)	
Finance costs			
Distributions to unitholders	(33,183)	-	
Profit/ (loss) after deductions and before tax	214,214	(10,214)	
Income tax expense	Nil	Nil	
Increase/(decrease) in net assets attributable to unitholders	214,214	(10,214)	

CEYBANK CENTURY GROWTH FUND

Statement of financial position

(all amounts in Sri Lanka Rupees thousands)

	Six months ended 30't	Six months ended 30'th September	
	2014	2013	
Assets			
Cash and cash equivalents	7,699	452	
Other receivable	3,750	4,053	
Financial assets held at fair valued through profit or loss	1,146,714	918,183	
Loans and receivables	32,839	44,373	
Income tax receivable	6,989	6,767	
Total assets	1,197,991	973,828	
Unit Holders' funds and Liabilities			
Liabilities			
Payables	4,719	6,894	
Amount Payable on Unit redemption	9,414	164	
Distribution payable	-	-	
Total liabilities (excluding net assets attributable to unitholders)	14,133	7,058	
Net assets attributable to unitholders – liability	1,183,858	966,770	
Total Unit Holders' funds and Liabilities	1,197,991	973,828	

CEYBANK CENTURY GROWTH FUND

Statement of changes in Unitholders' funds

(all amounts in Sri Lanka Rupees thousands)

	Six months ended 30'th September	
	2014	2013
Unit holders' funds at beginning of the year	1,024,112	1,010,496
Increase/ (decrease) in net assets attributable to unit holders	214,214	(10,214)
Received on unit creations	45,852	15,118
Paid on unit redemptions	(100,320)	(48,630)
Unitholders' funds at end of the year	1,183,858	966,770

"The SEC in granting approval does not extend to either endorsing or ratifying the accuracy of the specific details set out therein, and that the management company remains at all times responsible for the specific details set out in the Annual Report."



Managers of the Ceybank Unit Trust Fund's

No.54/4C1, Ward Place, Colombo 07, Sri Lanka

Phone: +94 11 760 2000-7, Fax: +94 11 268 3095, E-Mail: info@ceybank.com, Web: www.ceybank.com